# Tralokinumab Treatment Substantially Improves Patient-Reported Outcomes in Adolescents with Moderate-To-Severe Atopic Dermatitis at 16 Weeks

# Weily Soong<sup>1</sup>, Andrew Blauvelt<sup>2</sup>, Andreas Wollenberg<sup>3</sup>, Chih-ho Hong<sup>4</sup>, Jeffrey Leflein<sup>5</sup>, Anthony Bewley<sup>6</sup>, Petra Amoudruz<sup>7</sup>, Marie Holst Moerch<sup>7</sup>, Lise Soldbro<sup>7</sup>, Shannon Schneider<sup>8</sup>, Eric L. Simpson<sup>9</sup>, Amy Paller<sup>10</sup>

<sup>1</sup>Allervie Health-Alabama Allergy & Asthma Center, Birmingham, AL, USA; <sup>2</sup>Oregon Medical Research Center, Brust, London, UK; <sup>7</sup>LEO Pharma A/S, Ballerup, Denmark; <sup>8</sup>LEO Pharma Inc., Madison, NJ, USA; <sup>9</sup>Oregon Health & Science University, Portland, OR, USA; <sup>10</sup>Feinberg School of Medicine, Northwestern University, Chicago, IL, USA

# Introduction

- TCS, TCI, or topical PDE-4 inhibitor treatment ≤14 days before randomization Atopic dermatitis (AD) is a chronic inflammatory skin disease that can negatively impact quality of life (QoL) in adolescents through effects on school performance, social relationships, participation in sports, and increased Receipt of any marketed biological therapy or investigational biologic agents, including immunoglobulin, anti-lgE, or dupilumab: rates of anxiety, depression, and suicidal ideation<sup>1-4</sup>
- Tralokinumab is a fully human, high-affinity, monoclonal antibody that specifically neutralizes interleukin (IL)-13, a key driver of cutaneous barrier dysfunction, inflammation, and dysbiosis in AD<sup>5-9</sup>
- In phase 3 clinical trials, at Week 16, tralokinumab 150 mg and 300 mg every 2 weeks (Q2W) demonstrated significant efficacy vs placebo across primary and secondary endpoints in adolescents with moderate-to-severe
- Tralokinumab was well-tolerated; efficacy and safety profiles in adolescents were comparable to those in tralokinumab adult phase 3 trials<sup>10,11</sup>

# Objective

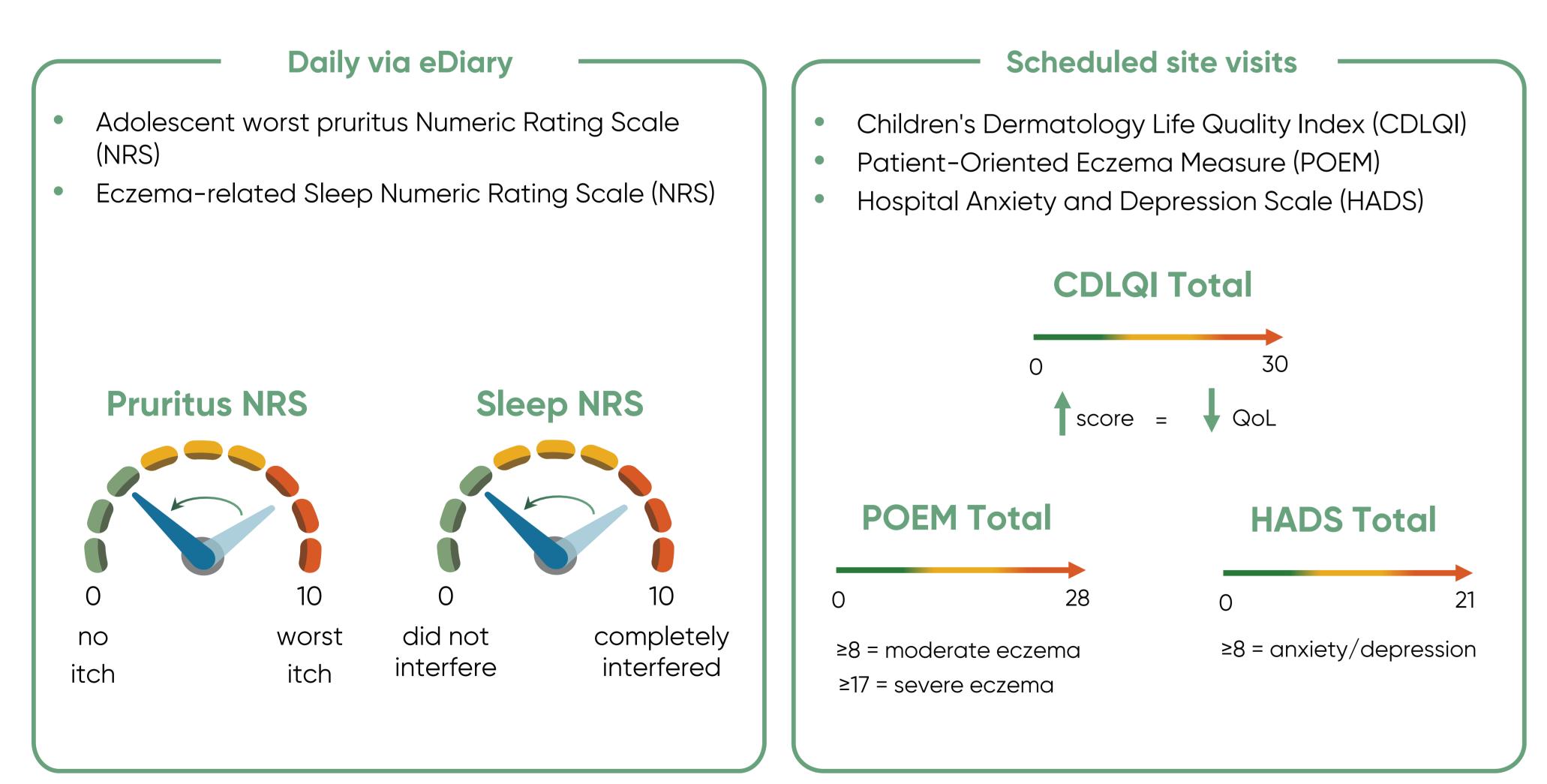
To evaluate the impact of tralokinumab on patient-reported outcomes (PROs) through Week 16 of adolescents in the phase 3 ECZTRA 6 trial (NCT03526861)

# Methods

#### Study Design

Adolescent patients were randomly assigned 1:1:1 to subcutaneous tralokinumab 150 mg (n=100) or 300 mg (n=101), or placebo (n=100) every 2 weeks (Q2W) for an initial treatment period of 16 weeks. Full analysis set included n=98 patients to tralokinumab 150 mg, n=97 to 300 mg and n=94 to placebo (Figure 1)

## Patient - reported outcomes (PROs) data collection

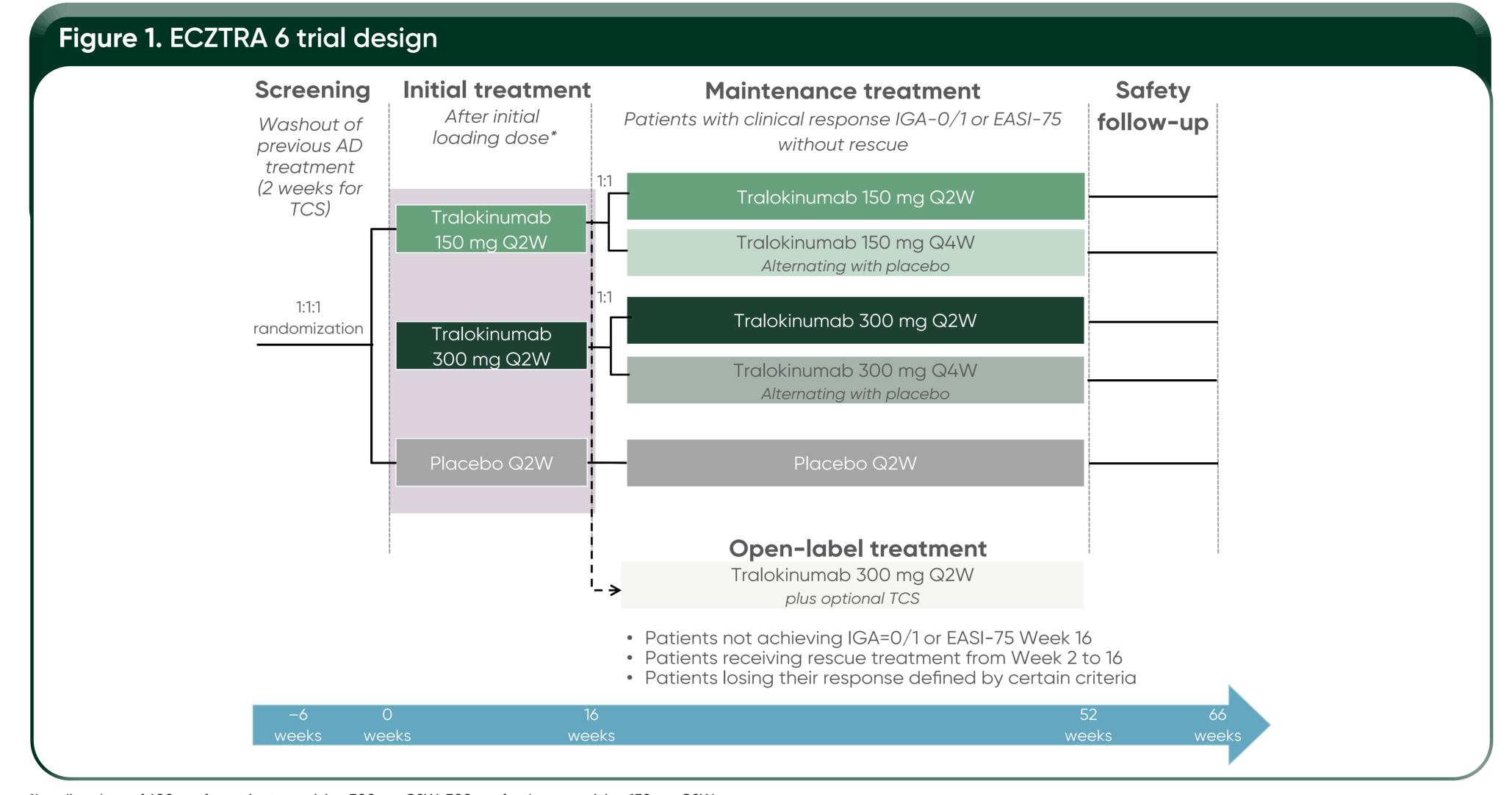


### Key inclusion criteria

- Age 12 17
- Diagnosis of AD as defined by the Hanifin and Rajka (1980) criteria for AD
- History of AD for ≥1 year
- Body surface area (BSA) involvement ≥10% at screening and baseline
- Eczema Area and Severity Index (EASI) score ≥12 at screening and ≥16 at baseline
- Investigator's Global Assessment (IGA) score ≥3 at screening and baseline
- Adolescent worst pruritus Numeric Rating Scale (NRS) average score ≥4 during the week prior to baseline
- History of topical corticosteroid (TCS) and/or topical calcineurin inhibitor (TCI) treatment failure, or patients for whom these treatments are medically inadvisable
- Stable dose of emollient ≥2 times daily for ≥14 days before randomization

### Key exclusion criteria

- Treatment with systemic immunosuppressive/immunomodulating drugs and/or systemic corticosteroid ≤4 weeks before randomization
- Any cell-depleting agents (including but not limited to rituximab) ≤6 months before randomization or other biologics ≤3 months or 5 half-lives before randomization
- Output Active skin infection ≤1 week before randomization



\*Loading dose of 600 mg for patients receiving 300 mg Q2W; 300 mg for those receiving 150 mg Q2W AD, atopic dermatitis; EASI, Eczema Area and Severity Index; IGA, Investigator's Global Assessment; Q2W, every 2 weeks; Q4W, every 4 weeks;

### Statistical analyses

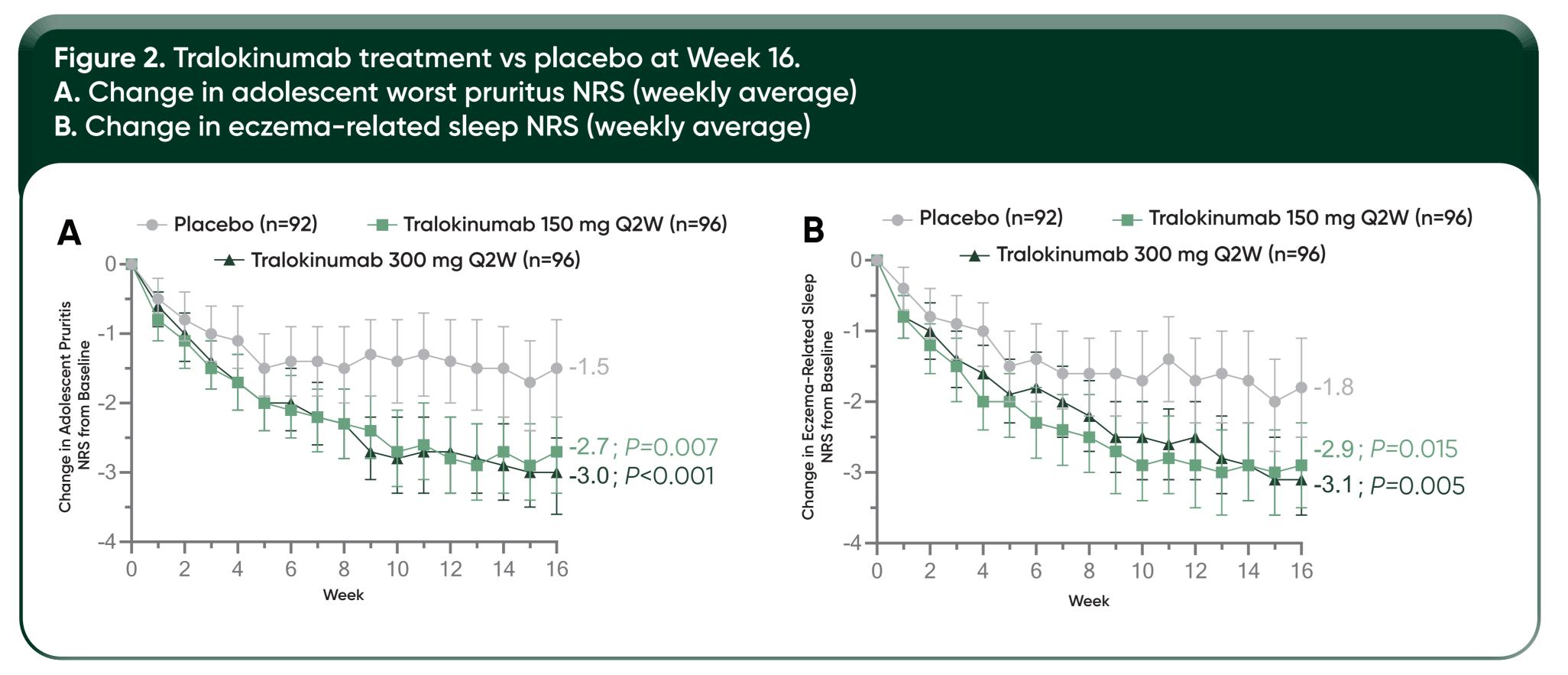
TCS, topical corticosteroids.

- Change from baseline to Week 16 for adolescent worst pruritus NRS (weekly average), CDLQI, POEM, eczema-related sleep NRS (weekly average), and HADS were analyzed using a linear mixed model for repeated measurements (Change = Treatment \* Week + Baseline \* Week + Region + Baseline IGA)
- Data collected after use of rescue (after Week 2) or discontinuation were disregarded from the analysis
- ≥4-point improvement in adolescent worst pruritus NRS (weekly average) and ≥6-point improvement in CDLQI and POEM at Week 16 were analyzed using Cochran-Mantel-Haenszel test stratified by geographic region and baseline IGA
- Patients receiving rescue therapy after Week 2 or with missing data at Week 16 were considered non-responders

# Results

#### Patient reported itch severity and sleep interference

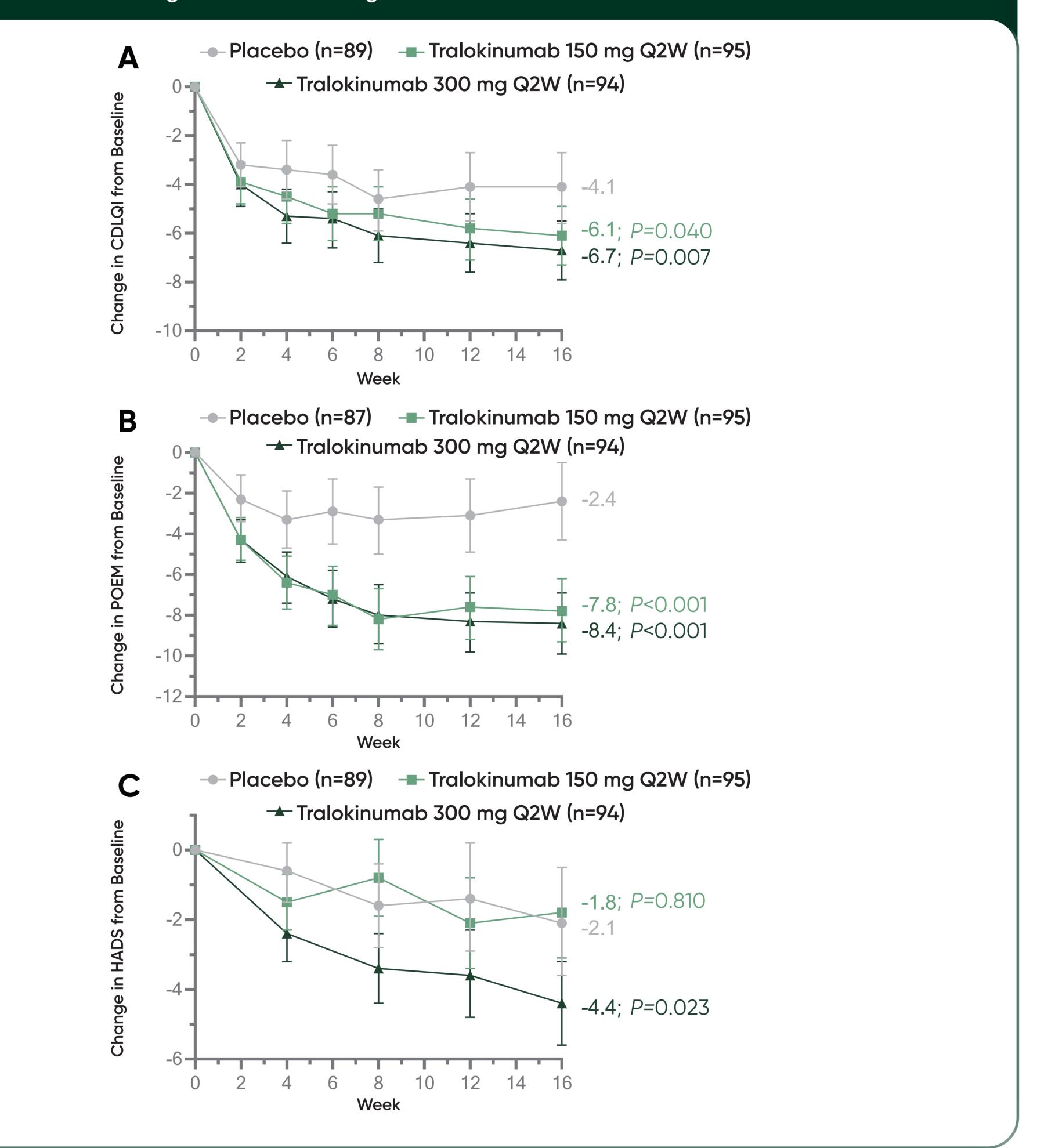
Tralokinumab treatment was associated with significantly greater improvement than placebo in adolescent worst pruritus NRS and eczema-related sleep NRS (weekly average) (Figure 2A, B)



#### Patient reported QoL, eczema severity, and anxiety/depression

- Tralokinumab treatment was associated with significantly greater improvement than placebo in CDLQI and POEM (Figure 3A, B)
- Tralokinumab treatment (300 mg) was associated with significantly greater improvement than placebo in HADS (Figure 3C)

# **Figure 3.** Tralokinumab treatment vs placebo at Week 16. **A.** Change in CDLQI **B.** Change in POEM **C.** Change in HADS



Error bars show 95% confidence intervals. P-values compare respective tralokinumab dose to placebo. n represents number of patients in the full analysis set with a non-missing baseline value. CDLQI. Children's Dermatoloay Life Quality Index; HADS, Hospital Anxiety and Depression Scale; POEM, Patient-Oriented Eczema Measure; Q2W, every 2 weeks.

# Conclusions

- Tralokinumab significantly improved symptomatic and psychosocial impacts of moderate-to-severe AD in adolescents utilizing clinically relevant PROs at Week 16, including itch, sleep interference, anxiety/depression, and QoL
- The impact of tralokinumab treatment extends beyond improvement in objective signs of AD disease to include patient perceived subjective symptoms which are known to be of majo importance for this vulnerable patient group

#### References

1. Ricci G et al. Dermatol Reports. 2011;4(1):e1. 2. Weidinger S, Novak N. Lancet. 2016;387:1109–1122. 3. Slattery M et al. J Invest Dermatol. 2011;128(3):668–671.e3. 4. Halvorsen J et al. J Invest Dermatol. 2014;134(7):1847–1854. 5. Bieber T. Allergy. 2020;75:54–62. 6. Furue K et al. Immunology. 2019; 158: 281–286. 7. Szegedi K et al. JEADV. 2015;29:2136– 2144. 8. Tsoi LC et al. J Invest Dermatol. 2019;139:1480-1489. 9. Popovic B et al. J Mol Biol. 2017; 429: 208-219. 10. Wollenberg A et al. Br J Dermatol. 2021; 184:437-449. 11. Silverberg JI et al. Br J Dermatol. 2021; 184:450-463.

#### Disclosures

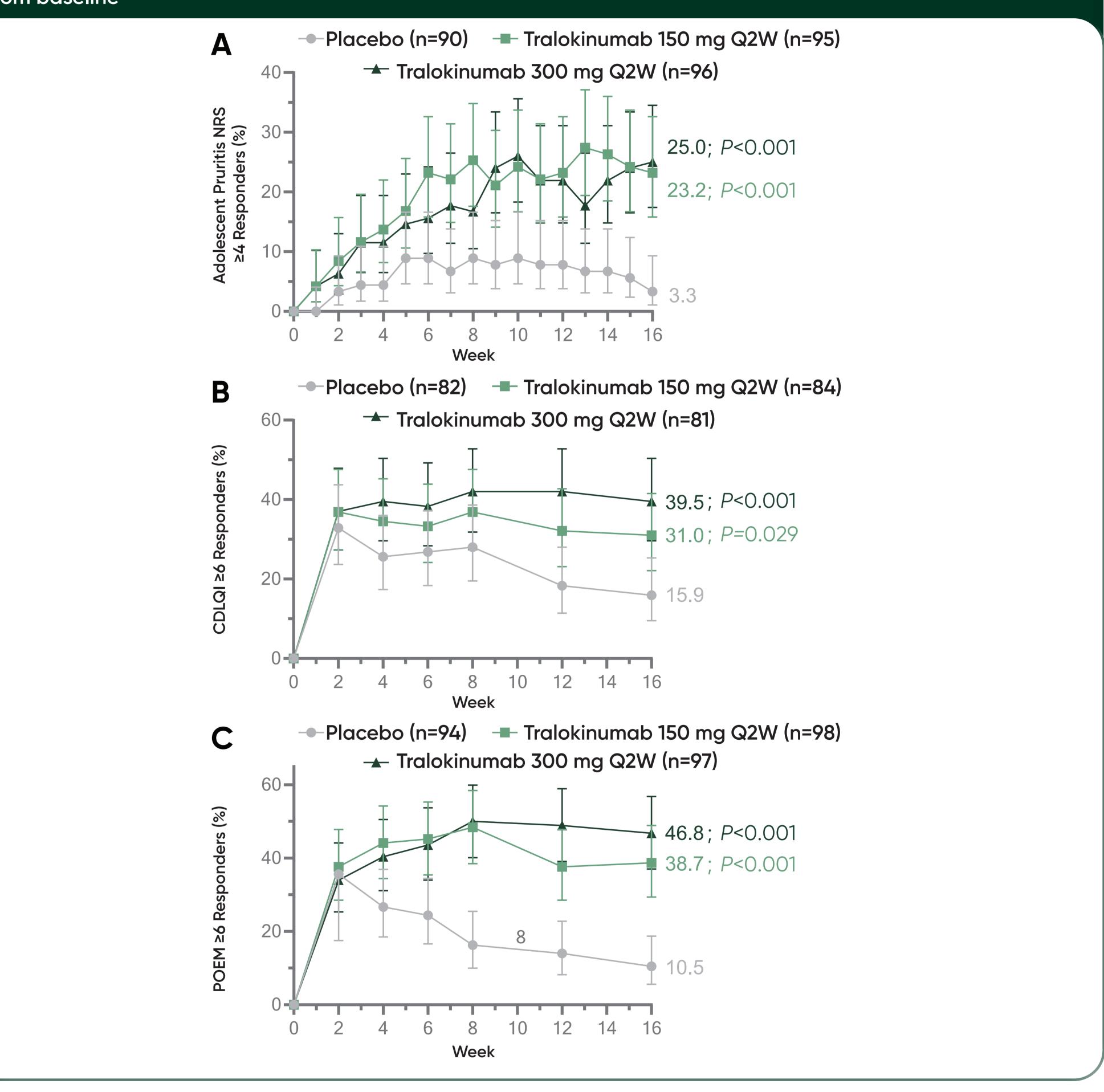
Weily Soong has served on the advisory board and received research grants, and Was a speaker for Amgen, AstraZeneca, Regeneron, Sanofi, and GlaxoSmithKline; received research grants and was a speaker for Optinose received research arants from Aimmune. Avillion, Galderma, Gossamer Bio, Incyte, 3M, and LEO Pharma. Aslan, Athenex, Boehringer Ingelheim, Bristol-Myers Squibb, Dermavant, EcoR1, Eli Lilly, Evommune, Forte, Galderma, Incyte, Janssen, Landos, LEO Pharma, Novartis, Pfizer, Rapt, Regeneron Pharmaceuticals, Inc., Sanofi Genzyme, Sun Pharmaceuticals, Inc., Sanofi Genzyme, Sun Pharma, UCB Pharma, and Vibliome. Andreas Wollenberg has received grants, personal fees, or nonfinancial support from AbbVie, Almirall, Beiersdorf, Bioderma, Chugai, Galapagos, Galderma, Hans Karrer, LEO Pharma, Lilly, L'Oreal Maruho, MedImmune, Novartis, Pfizer, Pierre Fabre, Regeneron, Santen, and Sanofi-Aventis. Chih-ho Hong is a researcher, consultant, and/or advisor for AbbVie, Amgen, Arcutis, Bausch Health, Boehringer Ingelheim, Celgene, Dermavant, Dermira, DS Biopharma, Galderma, GlaxoSmithKline, Incyte, Janssen, LEO Pharma, Lilly, MedImmune, Novartis Pfizer, Regeneron, Roche, Sanofi Genzyme, Sun Pharma, and UCB. Jeffery Leflein has served as an investigator for ALK, Anacor, AstraZeneca, Boehringer Ingelheim, Bond Avillion 2 Development LP, Circassia Ltd, Dermavant Sciences Inc, Galderma S.A., Genentech, GlaxoSmithKline, Glenmark, LEO Pharma, Novartis, Pfizer, Regeneron, Teva, Sanofi, Stallergenes, and Sunovion. Anthony Bewley has been a consultant for and received consultant for and received consultancy fees or travel bursaries from AbbVie, Almiral, Eli Lilly, Galderma, Janssen, LEO Pharma. Petra Amoudruz, Marie Holst Moerch, Lise Soldbro, and Shannon Schneider are employees of LEO Pharma. Eric L. Simpson is a consultant and investigator for Regeneron/Sanofi, Dermira, Menlo Pharmaceuticals, Lilly, Abbvie, Genentech, Medimmune, GSK, LEO Pharma, Regeneron, and UCB, received honorarium for consultancy from AbbVie, Abeona, Almirall, Anaptysbio, Arena, Azitra, BiomX, Boehringer Ingelheim, Castle Biosciences, Catawba, Dermira, Exicure, Forté, Kamari, LEO Pharma, Lilly, LifeMax, Novartis, Pfizer, Regeneron, Sanofi Genzyme, Seanergy, and UCB, and served on a Data Safety Monitory Board for AbbVie, Bausch, Galderma, and Novan. Acknowledgments

The ECZTRA 6 clinical trial was sponsored by LEO Pharma A/S (Ballerup, Denmark). Originally presented at Western Society of Allergy, Asthma and Immunology 59th Annual Scientific Session, 06 – 12 Feb 2022

### Improvement in patient reported itch severity, eczema severity, and QoL

- Significantly greater proportions of patients receiving tralokinumab versus placebo achieved ≥4-point improvement in adolescent worst pruritus NRS (weekly average) (Figure 4A)
- Significantly greater proportions of patients receiving tralokinumab vs placebo achieved ≥6-point improvement in CDLQI and POEM (Figure 4B, C)

**Figure 4.** Tralokinumab treatment vs placebo at Week 16. A. Patients with ≥4-point improvement in adolescent worst pruritus NRS from baseline (weekly average) B. Patients with ≥6-point improvement in CDLQI from baseline C. Patients with ≥6-point improvement in POEM from baseline



rror bars show 95% confidence intervals. P-values compare respective tralokinumab dose to placebo CDLQI, Children's Dermatology Life Quality Index; NRS, Numeric rating scale; POEM, Patient-Oriented Eczema Measure; Q2W, every 2 weeks